
RAMJAS INTERNATIONAL SCHOOL R.K. PURAM

HOLIDAY HOMEWORK (2024-25)

CLASS 1



The long -awaited summer break is here which gives you all some quality time with your child. At Ramjas we encourage our students to become lifelong learners and explore hands on learning. Let us encourage our children pursue knowledge above and beyond formal school day. The Holiday Homework designed would help your child to work independently and would improve their basic academic skills such as reading, writing, and spellings and would help them develop personal skills and time management. Kindly follow the given points:

- Motivate your child to read simple moral based stories in English and Hindi to enhance their reading skills.
- To make them aware of their surroundings, tell them to watch various informative T.V. Channels like Discovery, Animal Planet, National Geographic.
- Inculcate in them good manners, healthy habits and respect for elders. Use 5 magic words Please, Thank You, Excuse Me, Sorry, May I and see the difference.
- To enhance their creative talent, motivate them to draw/ paint.
- Encourage your child to play board games e.g. Chess, Ludo, Carrom, Snake and ladder, Scrabble etc.
- Help your child to become independent by giving them responsibilities. Involve them in small household activities like laying the lunch table and dinner, watering the plants, setting their books on the study table

SUBJECT- ENGLISH

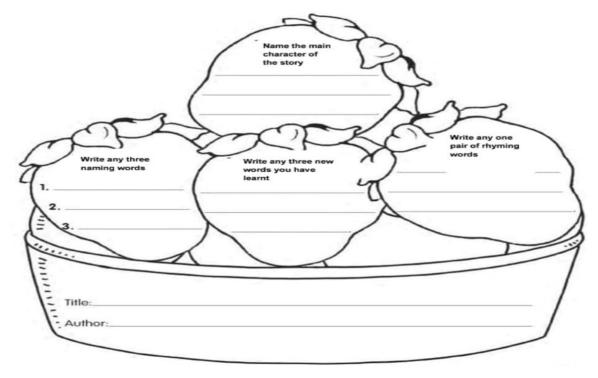
1) THE JOY OF READING

Let the young readers explore the theme and their favourite character from any one story given below from the book "Radiant Reader".

- a) Little Miss Muffet
- b) Happy Birthday

Now gather all materials needed: colouredA-4 sheet, pencil colours, glue, crayons, scissors and other decorative items you want to use.

- a) Design an attractive "Book Cover" using different craft materials to make it colourful and attractive.
- b) Brainstorm a title for the story you choose.
- c) Prepare stick puppets of the main characters of any one story.
- d) Also, practice speaking 3 to 4 lines to talk about the character you liked the most.
- e) Fill in each strawberry to tell about your book. (Refer to the sample shared below)



2. NOUN FLOWERS BOUQUET:

We all love to visit different places and meet our friends and family. List out the people you meet during the summer holidays. Now make a bouquet of flowers There should be 4 petals in the flower. Write Name, place, animal and thing all starting with the first letter of any two of your cousins and 3 family member's names. e.g. Dhruy, Delhi, Deer, Door.

It must have 4 to 5 different flowers. Wrap them with a nice wrapping paper. You can do vegetable printing with any vegetable of your choice to add colours to the wrapping sheet.

(Refer to the sample shared below.)



2.EK BHARAT SHRESHTHA BHARAT PROJECT

- Draw/paste pictures of any four famous tourist places of Andaman and Nicobar Islands on A-4 coloured sheet.
- Decorate the pictures with the craft material available at home.
- Learn their names and label them.
 Complete all the pages in the English workbook for the following topics: -

Vowel words, Naming words and Singular/Plural. (First six pages)

हिंदी ग्रीष्मावकाश गृहकार्य

हिंदी स्लेख

प्रतिदिन एक पृष्ठ हिंदी सुलेख करें।

रोचक गतिविधि: -

- दो, तीन और चार वर्ण वाले शब्दों की एक सुंदर लड़ी / झालर (विंड चाइम) तैयार कीजिए |
- शब्द भी लिखें और साथ में चित्र बनाकर लगाए |
- विद्यार्थी शब्द स्वयं लिखेंगे|

- सजावट के लिए घर पर उपलब्ध सामान का प्रयोग की जिए | आप झालर बनाने के लिए विभिन्न आकारों का प्रयोग कर सकते है जैसे कि- गोलाकार, वर्गाकार, अंडाकार आदि |

जलीय जीवन संरक्षण (कला एकीकरण)

भारत के केंद्र प्राषित अंडमान और निकोबार समुन्द्र तट पर पाए जाने वाले नारियल के पेड़ दरशाते हुए सुंदर समुंदरी तट का चित्र बनाइए | चित्र में रंग भरिए और उसको सजाइए

SUBJECT: MATHS

1. Make a model of an ABACUS.

Material Required: Used Box for base, pencil /broom sticks/straws / skewer for spikes showing TENS and ONES., Beads for number representation, glue for pasting. As shown in activity 1 picture.

Refer to the link given:


https://youtu.be/EH1gRALnyNI?si=rtPVCvB60PZdFx

w-

ACTIVITY 1:



ACTIVITY 2:



TENS ONES	TENS	S ONES
2 2	3	2

1. Making LADY BUG.

Material required: Black and red chart paper and black bindis .Make 2 to 3 lady bugs, divide the red portion in 2 segments of TENS and ONES. Paste black bindis to represent the numbers.

2. DELHI STATE LINKED WITH ANDAMAN.

As part of the EK BHARAT SHRESHTHA BHARAT a programme of Ministry of Education to enhance understanding and bonding between the states, thereby strengthening unity and integrity of India, children have to do the following activity.

SEA SHELL Activity:

- 1. Collect Sea shells, paint and decorate them creatively on A4 size sheet.
- 2. Count the number of shells used and represent them under TENS and ONES.

MATHS WORKSHEET BOOKLET: DO WORKSHEET NO. 10,11,25,26

SUBJECT: EVS

- **1.** Let us connect ourselves with our nature in and do a bit to care for PLANTS AND ANIMALS.
 - a) Plant care: Involve your child in taking care of plants at home or in community garden by watering them and removing weeds and providing sunlight.
 - b) Animal care: Provide food and shelter to the stray dogs / cats in the neighbourhood
 - c) Bird care: Feed and water birds in open space of your home.
- 2. Cut and paste pictures and make a collage showing the importance of **Healthy food v/s Junk food**. Children must learn 5-6 lines in English to explain the same. Refer to the picture and be creative and unique in your own way for presentation.







3. Choose and make any one type of House creatively on A4 size sheet. (Hut,Boat House,Bungalow,Stilt House,Flats,Multi storeyed Buildings)







4. DELHI STATE LINKED WITH ANDAMAN.

AS part of the EK BHARAT SHRESHTHA BHARAT, a programme of Ministry of Education to enhance understanding and bonding between the states, thereby strenghthening unity and intergrity if India, children have to do thefollowing activity. Hand painting of any one animal found in ANDAMAN and any one animal which you see in Delhi.

Things to use: A4 size coloured sheet, water colours, googly eyes





5. E. V.S WORKSHEET BOOKLET (PLEASE KEEP YOUR BOOKLET NEAT AND TIDY AS IT HAS TO BE USED THROUGHOUT THE SESSION).

ALL ABOUT ME -5 worksheets related to the topic. MY BODY -5 worksheets related to the topic.

MY FAMILY -3 worksheets related to the topic. OUR FOOD -4 worksheets related to the topic.